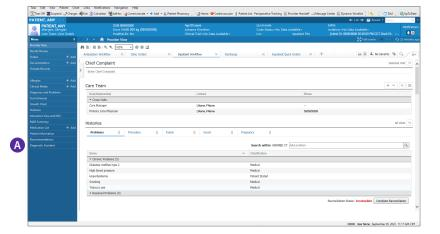
LABCORP DIAGNOSTIC ASSISTANT[™] - QUICK REFERENCE GUIDE

Using Diagnostic Assistant in Cerner

Use this guide to quickly start accessing patient-centric Labcorp data and insights directly in your electronic health record (EHR)

1. Launch Diagnostic Assistant

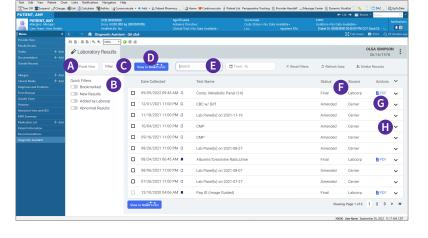
A ccess the patient's medical record and click Diagnostic Assistant from the menu on the left.



2. View combined Cerner and Labcorp lab results

- A Switch from Panel View to Clinical View. Panel View lists results by date. Clinical View allows you to set a customized view based on clinical groups.
- B Apply a quick filter to see results that are bookmarked, newly added, added only by Labcorp and/or abnormal.
- C Build your own custom filters.
- See trended lab results by checking the box next to the desired results and clicking SmartTrends.
- Search by name, date, ordering provider, performing lab and more.
- See the source of the results (Cerner or Labcorp).
- G View PDFs for Labcorp results.
- H Expand for more detailed results information.





Using Diagnostic Assistant in Cerner

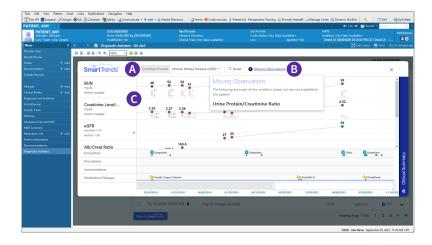
3. Dig deeper with SmartTrends[™]
A Filter lab results based on specific conditions.
B Trend lab results on a single line, regardless of performing lab, ordering provider or source (Cerner or Labcorp).
C See an integrated view of lab results, vitals, medications and other clinical data across a single timeline.

PATIENT, ANY PATIENT, A	x N	DOB 00/00/0000		Age 00 years		SexFemale		MRN	ist 🔿 🔐 Recent -	Name
Allergies: Allergies Care Team: View Details		Dose Wt00.000 kg (03/00/0000) Healthel Ke: No		Advance Directive: Clinical Trial: «No Data Available»		Code Status: <no available="" data=""> Loc: inpatient FIN:</no>		Isolationc <no available="" data=""> [Admit Dt: 0000/0000 00:00:00 PM CDT Disch Dt: <</no>		
Venu	* <	> • 🔒 Diagnostic Assistant	- 04 cla5						💱 Fullscreen 🛛 🖶	
			• 4							
	+ Add	0,00							016	AISIMPSON
	+ Add	Smart Trends"	Condition Presets	Select * Ö Reset	Missing Observa	tions				×
		Calcium Level/Cal 🥒						10.6		<u>^</u>
	+ Add	mg/dL	3	9 87 91	8.7 9.1		171	1.111		
	+ Add	Ref.Int: multiple	985	10 0 00	€17₩10		7.5			
				397	397					
		Glucose, Serum/G	283 2	31 191	.191					
		Ref.Int: multiple					3() ⁽⁰⁾	65 1		
			UF 65		0.65 0.65		-00			
nteractive View and I&O AAR Summary		BUN		2 52 41	52 41			59		
AAR Summery Aedication List	+ 465	mg/dL	27	27 27 27			140000	24		
Vedication List Patient Information	- A00	Ref.Int: multiple			24 0 ²⁴					
acommendations										
iegnostic Assistant		Protein Total/Prot		7 7 7.4	7 7 7.4	-	-3.8.0	0.13	ic 🛱 Outpatient	*
		Encounters	Cutpatient	•		Outpatient		Ciri		•
		Procedures								
		Immunizations								
			Retroster, Asp				🔒 🖉 Penicillin G		00 Undefiner	_
		Medication Changes	troelin, Asp	ori, Human			VO Penicillin G		VO Undefiner	
			03/02/2018	10/19/2018 06/08/	2019 01/25/2020	09/13/2020 05	12/20/21 12/20/21	021 08/08/2822	03/28/2023	11/14/2023
				04:06 AM 📕 🛛 Pa	ap IG (Image Guided)			Final	Labcorp	PDF
			View in Smirt Vends					Viewing	Page 1 of 6 1	2 3 >
									User Name September	

4. Identify gaps in care based on evidence-based guidelines

A From SmartTrends, select the condition.

- B Click Missing Observations to identify missing tests or other gaps in care.
- C View lab trends for lab results or vitals based on Cerner and Labcorp data.





For more information, contact your local Labcorp representative.